





# **Areas of Application**

Block access to ball valves during maintenance.

#### **Details**

- Stable and secure, made from powder-coated steel
- Two sizes for most common ball valves
- To hold one padlock
- Different holes to fix the valve handle by the padlock
- · Best used on hard-to-reach pipes

## **Material**

Coating: Powder-coating

• Body: Steel

# **Dimensions**

V423: Length: 90 mm Width: 52 mm Depth: 63 mm
 V426: Length: 148 mm Width: 125 mm Depth: 122 mm

# **Temperature Range**

Steel: -35 °C to +175 °C (-30 °F to +350 °F)
 Powder Coat: -30 °C to +93 °C (-20 °F to +200 °F)

# **Legal Note**

ABUS products are sold with the understanding that the buyers will test them in actual use and determine for themselves their adaptability to their intended uses.



# V423/V426 | Metal Ball Valve Lockout User Manual



#### **Material Content:**

a. Metal Ball Valve Lockout small V423






a. Metal Ball Valve Lockout large V426


### **Application:**




Turn the valve handle to the off position.



Align and slide the lockout device over the valve handle as far as possible.



3. Position lockout device tab over the angled portion of the valve handle.



4. Squeeze the lockout device and the valve handle together and insert a padlock through the hole that provides the tightest fit. Make sure tab is against valve handle and lower paddle is touching valve body or pipe.



Verify that the lockout device and valve handle cannot be manipulated to the "open" position. If the ball valve lockout and/or the valve handle can be moved, the device was not installed correctly or used with the appropriate size handle. It is then required to reapply the device.

The given holes do not indicate the maximum number of locks

The given holes do not indicate the maximum number of lock that can be used for the lockout device. To get the "closest point," it is only possible to hook one lock. If several locks are needed, please use a safety hasp.



If the ABUS Ball Valve Lockout doesn't fit, please use ABUS Ball Valve Lockout Devices V442 or V448 as an alternative.



#### **WARNING:**



Product should only be used by personnel properly trained in lockout procedures. Product should only be used on the appropriate application (s). Follow product instructions for proper application of each product. Properly trained personnel should check to ensure that product is secure and equipment will not operate. Failure to follow product instructions and warnings may result in serious bodily inury or death.

You will find additional notes and corresponding application videos to every lockout device following the link: http://www.abus.com/eng/Service/Videos/Industrial-safety